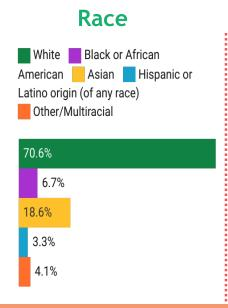
Boxborough, MA

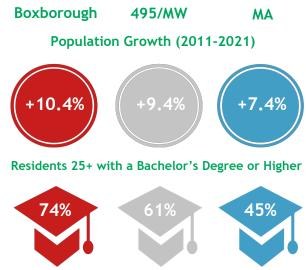
2023

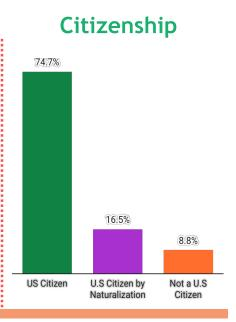
- Population: 5,471
- Median Household Income: \$136,875
- Per Capita Income: \$68,728



Socioeconomic



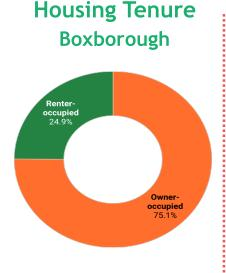


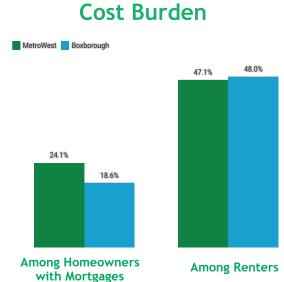



Total Housing Units: 2,254

Housing

Vacant Housing Units: 74



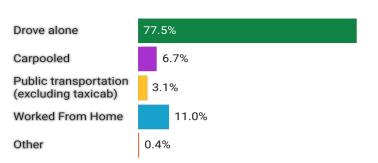





Year Structure Built

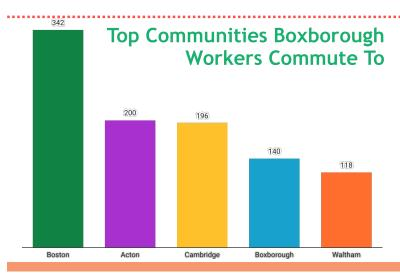
Commuting

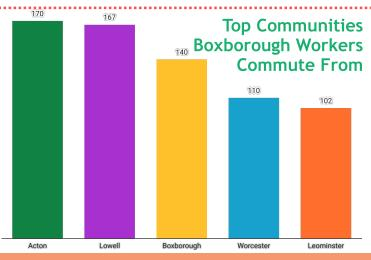
Getting to Work



Inflow/Outflow







Key Industries

Top Number of Establishments by Industry (Q2 - 2022)

Professional and Technical Services

5

Health Care and Social Assistance

2

Administrative and Waste Services

18

Construction

17

Other Services, Except Public Administration

15

FY 22 Industry Data

Total Payroll Dollars:

\$477,695,466

Average Weekly Wages:

\$2,833

Average Weekly Employment

3,243

Average Number of Business Establishments

204

Top Average Employment by Industry (Q2 - 2022)

1,046

Professional and Technical Services

Manufacturing

64

Construction

439

Administrative and Waste Services

191

Educational Services

132