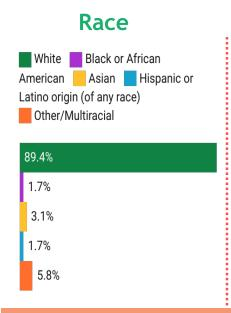
# Millis, MA

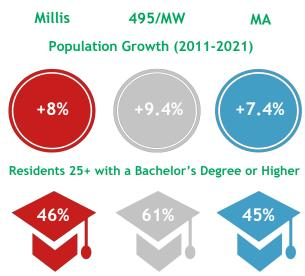
2023

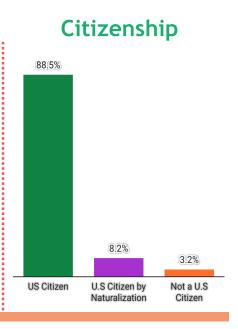
- Population: 8,481
- Median Household Income: \$131,138
- Per Capita Income: \$55,899



### Socioeconomic

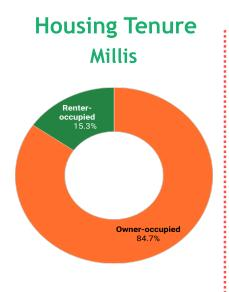


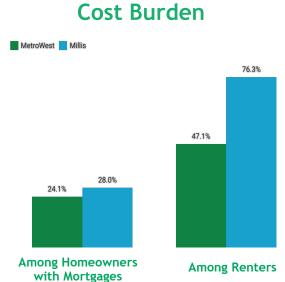




Total Housing Units: 3,296


## Housing





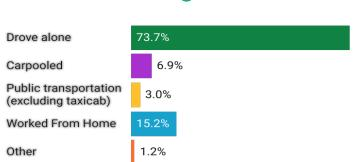
#### Year Structure Built

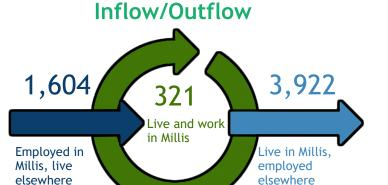
Vacant Housing Units: 218

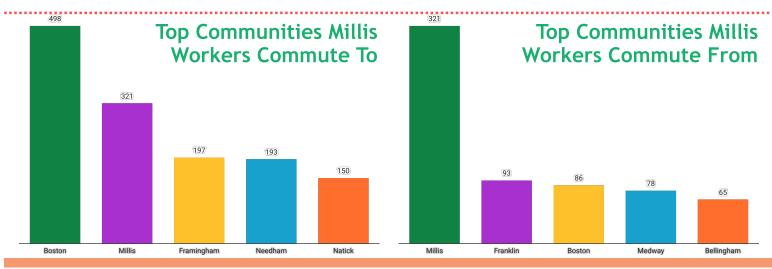


# Commuting

**Getting to Work** 







**Key Industries** 

Top Number of Establishments by Industry (Q2 - 2022)

Construction

40

Professional and Technical Services

32

Health Care and Social Assistance

3:

Other Services, Except Public Administration

24

Administrative and Waste Services

23

**FY 22 Industry Data** 

Total Payroll Dollars:

\$117,344,415

**Average Weekly Wages:** 

\$1,120

**Average Weekly Employment** 

2,015

Average Number of Business Establishments

246

Top Average Employment by Industry (Q2 - 2022)

